

Housing Element Update



Community Workshop December 14, 2022



Introductions

City of Dunsmuir

Wendy Perkins

Deputy City Clerk Office: 530-235-4822

Email: wperkins@ci.dunsmuir.ca.us

Rico Tinsman

Contract City Planner Phone: 530-925-6250

Email: rico@uppersac.net

Planwest Partners, Inc.

Vanessa Blodgett

Principal Planner

Office: (707) 825-8260

Email: vanessab@planwestpartners.com

Michelle Nielsen

Senior Planner

Office: (707) 825-8260

Email: michellen@planwestpartners.com

Jason Barnes

GIS Analyst

Office: (707) 825-8260

Email: jasonb@planwestpartners.com

www.siskiyou-housing.com





Do you live in Dunsmuir? We need your help. We are currently conducting a survey to gather community input about housing within the city. Please click the button below. The survey will be available until January 22, 2023.

ENGLISH SURVEY

¿Vives en Dunsmuir? Necesitamos tu ayuda. Actualmente estamos realizando una encuesta para recopilar información de la comunidad sobre la vivienda dentro de la ciudad. Por favor, haga clic en el botón de abajo. La encuesta estará disponible hasta el 22 de enero de 2023.

ENCUESTA ESPAÑOLA

Resources

- · City of Dunsmuir
- Current Housing Element (2014-2019)

Take the survey!

Workshop Agenda

- Housing Element 101
- Initial Demographic and Housing data
- Questions & Discussion
- Project Schedule & Next
 Steps

Housing Element 101

- A mandatory element of the General Plan
- Updates required by State law on eight year "cycles."
- Currently preparing the 6th cycle Housing Element update (2023-2031)
- To access certain funding programs, a city's housing element must be reviewed and certified by the State.



Housing Element 101 (cont'd)

What does a Housing Element do?

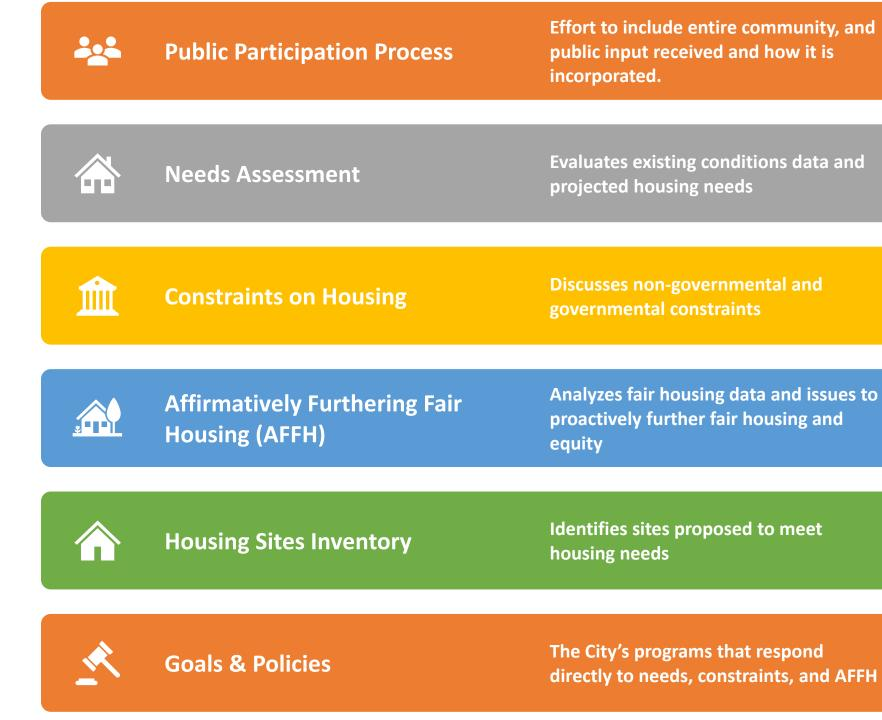
- Provides an assessment of both current and future housing needs
- Identifies opportunities and constraints on housing production
- Establishes the City's goals, policies, and programs to meet the community's housing needs for the next 8 years.
- Updates City policies, programs, and regulations to reflect new State laws

Housing Element 101 (cont'd)

Housing Element identifies strategies and programs that focus on:

- Conserving and improving existing housing
- Maximizing housing opportunities throughout the community
- Assisting in the provision of affordable housing
- Removing governmental and other constraints to housing investment
- Promoting fair and equal housing opportunities

Outline of the Housing Element



New Housing Laws

Accessory Dwelling
Units and Junior
Accessory Dwelling
Units

Affirmatively Furthering Fair Housing

Emergency and Transitional Housing Act of 2019 By-Right Permanent Supportive Housing Developments

Replacement Housing for Housing Element Inventory Sites

Evacuation Routes and Safety Element Update to Address Adaptation and Resiliency Ministerial Streamlined Approval Process for Affordable Housing Developments (aka SB 35)

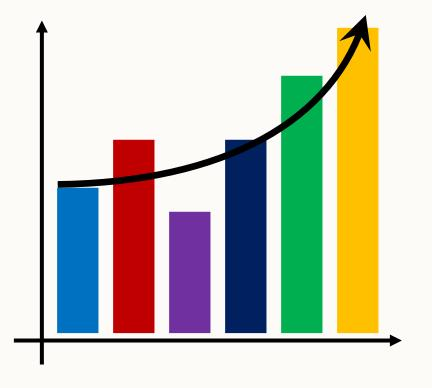
Surplus Land Act Amendments

Housing Information
Transparency Act

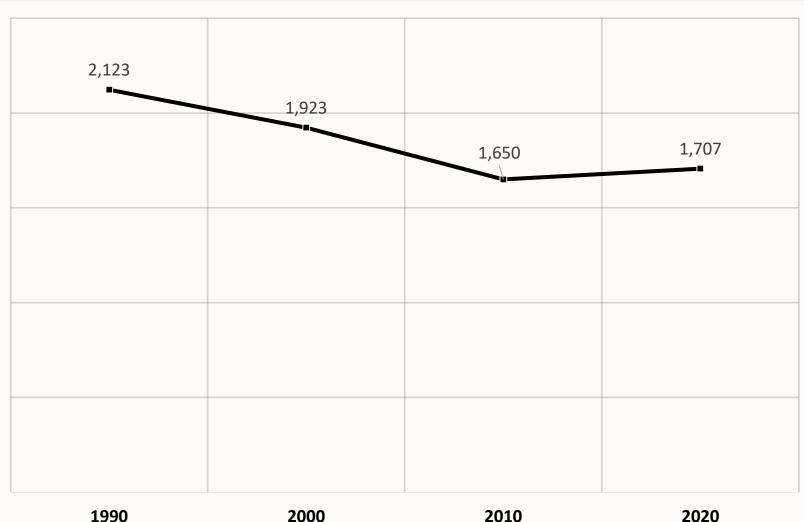
Demographic and Housing Data

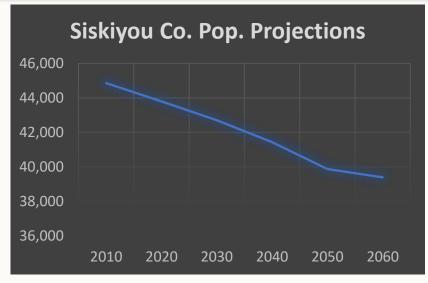
Information collected to identify housing needs in a community and includes:

- Population Trends
- Household Income
- Special Needs
- Housing Characteristics and Conditions
- Cost of Housing
- Housing Constraints
- Housing Resources and Opportunities



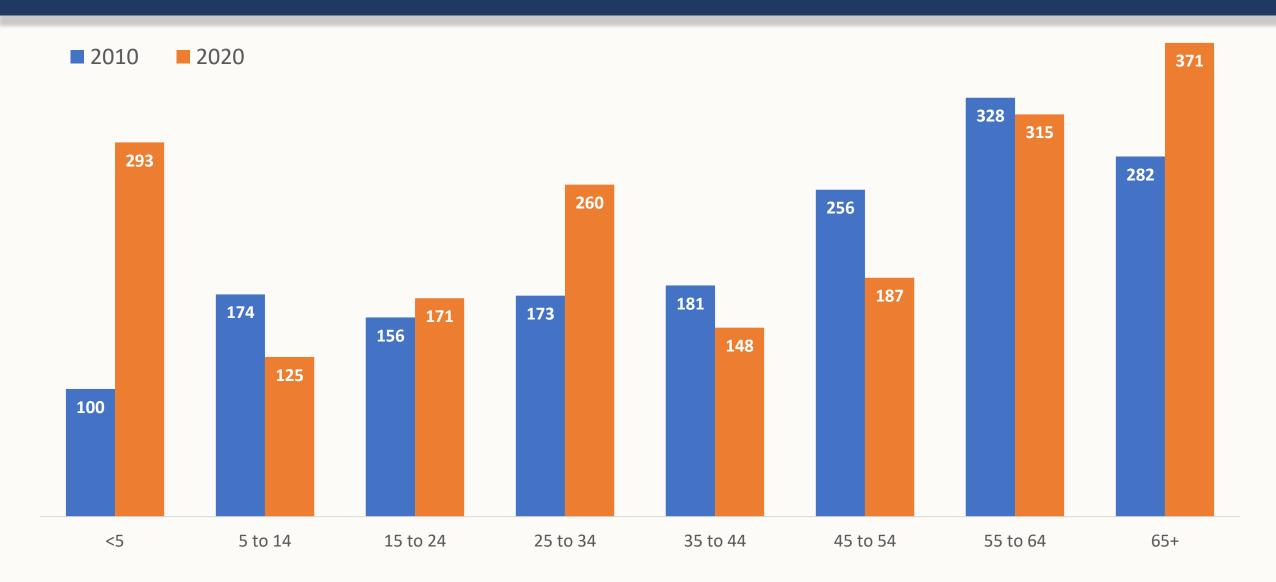
Dunsmuir Population Change, 1990-2020





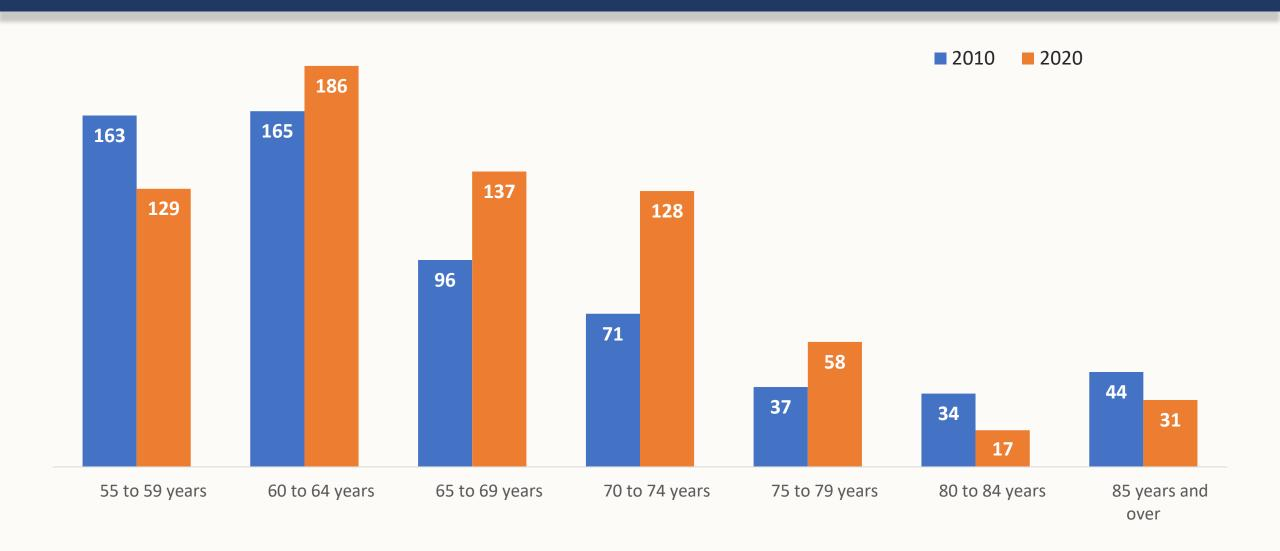
Source: U.S. Census 1990, 2000, 2010, 2020.

Dunsmuir Population by Age, 2010 to 2020



Source: 2010 Decennial Census Summary File 3, U.S. Census Bureau, Table P8. 2020 ACS 5-Year Estimates Subject Tables. U.S. Census Bureau, Table S0101.

Changes in Dunsmuir's Senior Population, 2010 to 2020



HUD's 2019 Median Income: \$52,000 for Siskiyou County (HAMFI)

Income Range for 2019	Income Limits*	Households**	Percentage
Extremely Low Income (Below 30% of HAMFI)	<\$25,751	130	16.5%
Very Low Income (30–50% of HAMFI)	\$25,75 - \$32,400	160	20.4%
Low Income (50–80% of HAMFI)	\$32,401 - \$51,850	185	23.6%
Low- and Middle-Income (80–100% of HAMFI)	\$51,851 - \$52,000	115	14.6%
Upper Income (> 100% of Median Income)	\$52,001 or greater	195	24.8%
Total Households		785	

"HAMFI" means HUD Adjusted Median Family Income.

* Per HUD's methodology, adjustments to the calculated income limit may be applied resulting in income limits that may not be equal to the calculation. For more info, visit https://www.huduser.gov/portal/datasets/il/il2019/2019ILCalc3080.odn.

** "Households" includes both owner and renter households.

Source: HUD's Comprehensive Housing Affordability Strategy (CHAS), published September 9, 2022, https://www.huduser.gov/portal/datasets/cp.html.

Dunsmuir Household Income Distribution, 2010 and 2020



Housing Costs: Median Sold Price of Existing Homes

	Oct 2018	Oct 2019	Oct 2020	Oct 2021	Oct 2022
Siskiyou County	\$181,500	\$235,000	\$286,000	\$329,500	\$326,750

Sources: California Association of Realtors (CAR) MedianPricesofExistingDetachedHomesHistoricalData.xls (accessed 11/21/2022).

Q3 2022 Minimum Qualifying Income	Median Home Price in Siskiyou County	Minimum Qualifying Income
First Time Home Buyer	\$297,500	\$51,300
Traditional Mortgage	\$350,000	\$81,200

Key Assumptions

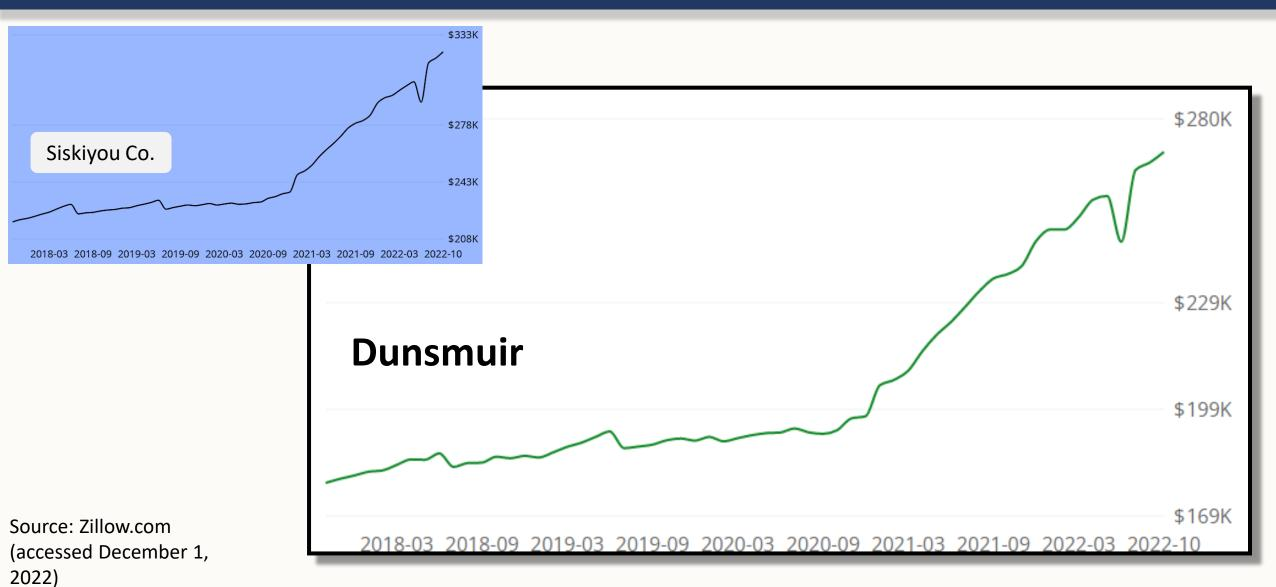
First Time Home Buyer (https://www.car.org/marketdata/data/ftbhaimethodology):

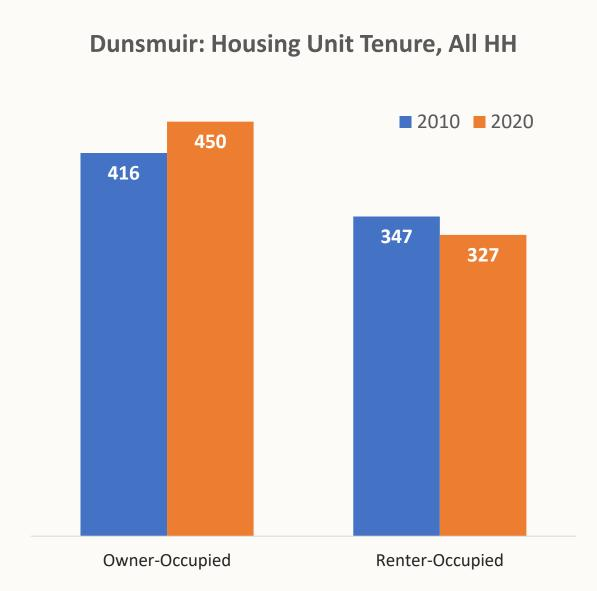
- 10% percent down payment.
- Adjustable-Rate Mortgage
- Monthly homeownership costs cannot exceed 40% of the household's income.

Traditional Mortgage (https://www.car.org/marketdata/data/haimethodology):

- 20% down payment
- Monthly homeownership costs cannot exceed 30% of the household's gross income.

Dunsmuir and Siskiyou Housing Cost Changes, 2018 – 2022 Zillow's Home Value Index





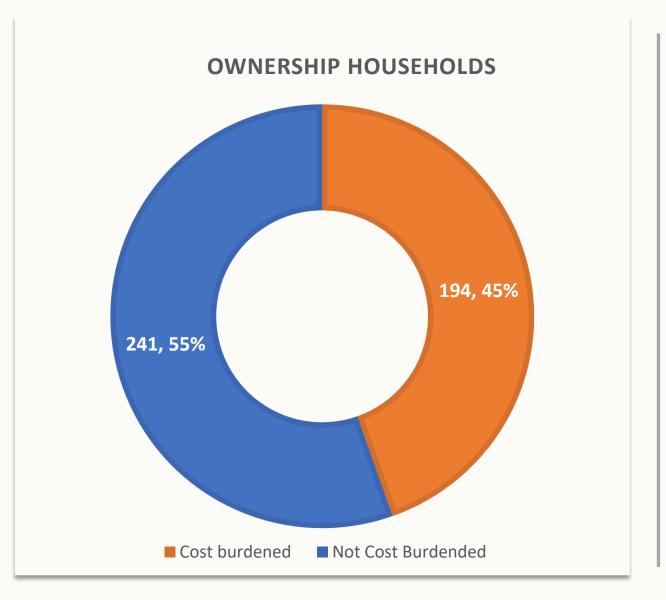
Dunsmuir: Housing Unit Tenure, Senior HH 2010 2020 192 **153** 61 57

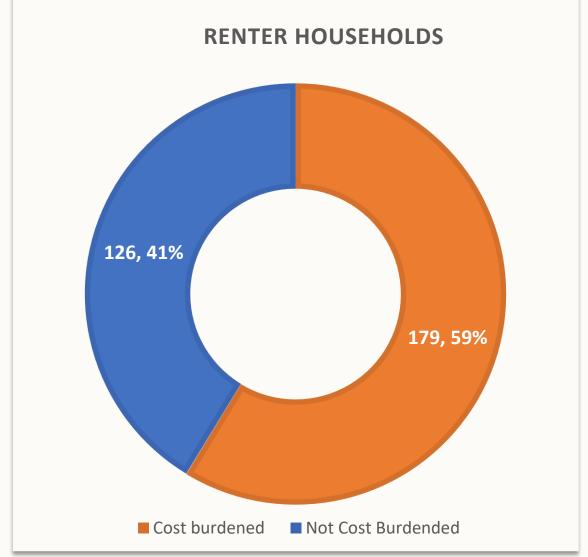
Owner-Occupied

Source: 2010 U.S. Census H14, and 2020 Census ACS

Renter-Occupied

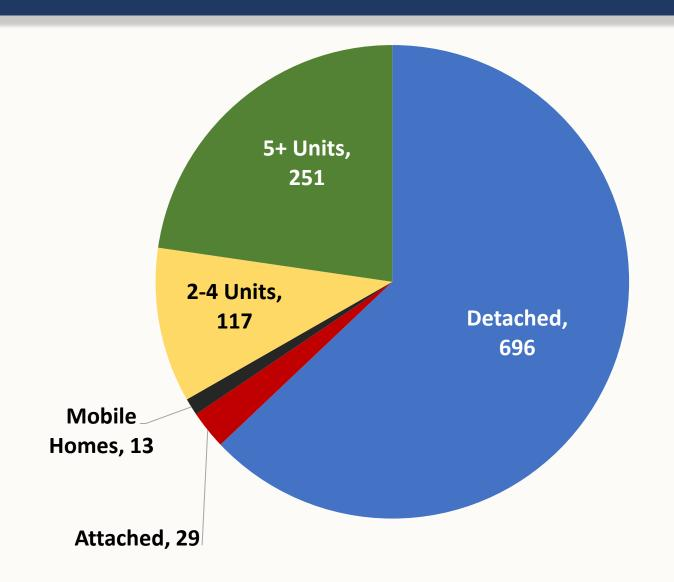
Cost Burdened Households





"HH" = households.
Source HUD, CHAS 2015-2019 ACS

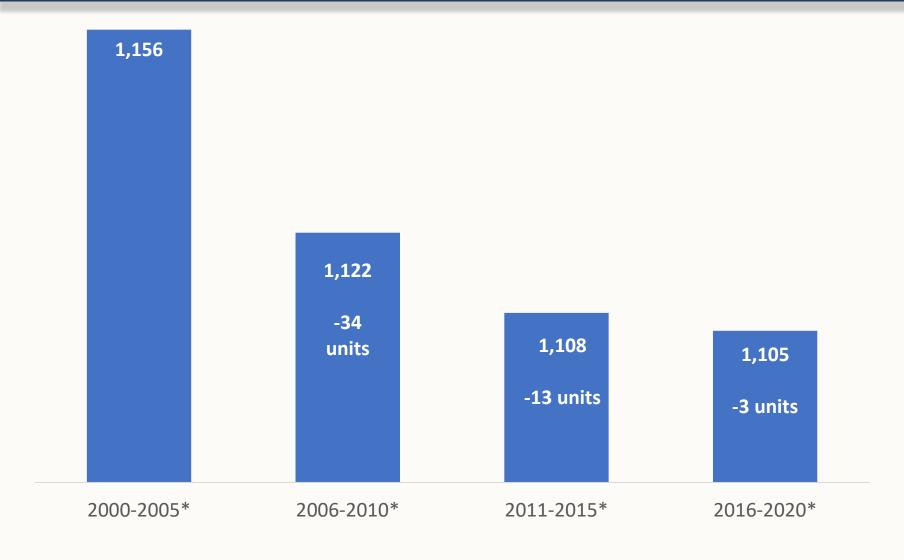
Existing Housing Stock: Type of Housing



Most housing units in Dunsmuir are detached single family residences.

Source: California Department of Finance, E-5 report, 2021.

Existing Housing Stock: Number of Units

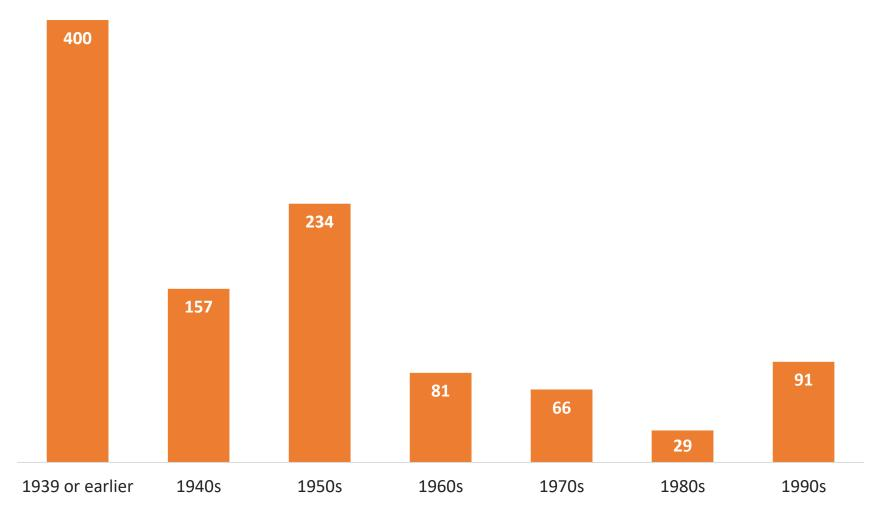


The number of housing units in Dunsmuir has decreased.

State of California, Department of Finance, Table E-8, 2000-2010, and Report E-5, 2011-2020.

^{* =} the number of units is the calculated average for displayed period of time.

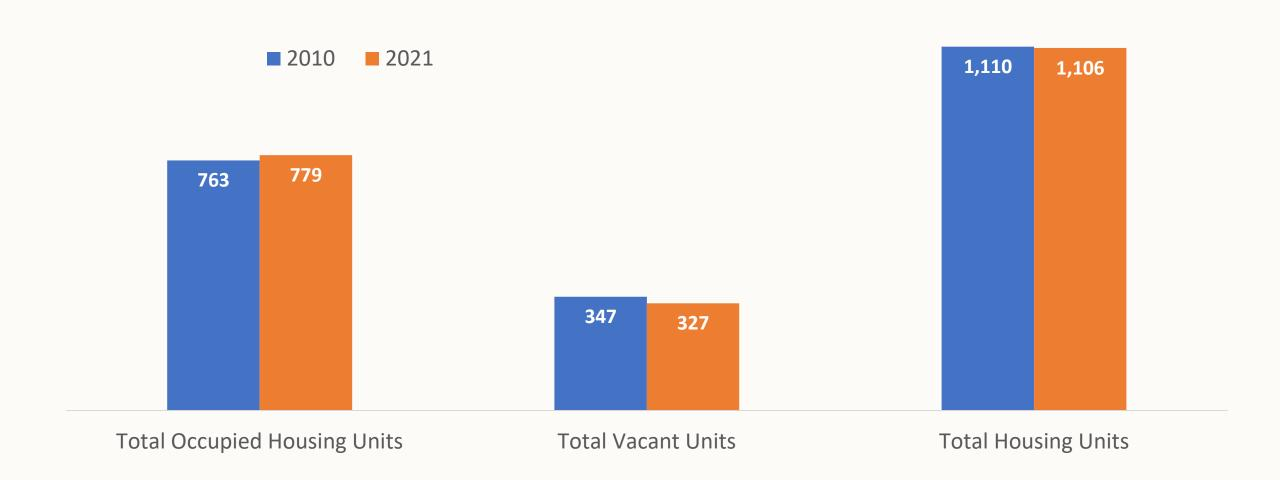
Existing Housing Stock: Year Built



Many of the housing units in Dunsmuir were built 65 or more years ago.

Source: 2020 U.S. Census, American Community Survey, Table B25034, accessed February 2023.

2010 and 2021 Vacancy Counts, Dunsmuir



Source: DOF E5

Resources and Links

Curious about the data? Here are some helpful links. Please take note while the ACS, Census Bureau, and HUD provide similar information, these agencies use different methodologies to collect data and to compile the results and reports.

- American Community Survey (ACS) technical document
 - https://www2.census.gov/programs-surveys/acs/tech docs/subject definitions/2021 ACSSubjectDefinitions.pdf
- Census Bureau Data
 - https://data.census.gov/cedsci/
- Department of Housing and Urban Development (HUD)
 - https://data.hud.gov/data_sets.html
- California Association of Realtors (CAR)
 - https://www.car.org/marketdata/data

What does the data indicate?

- The number of residents Dunsmuir is was declining since 1990, but recently rose by 3.5%.
- From 2010 to 2020, Dunsmuir, saw a large increase in the number of residents who are <5, 25-34, or those who are 65 and older. Dunsmuir's senior population saw an increase, about 58%, in the 65-79 age range
- About 15% of Dunsmuir households that were near or at the HUD 2019 median income of \$52,000 and about 60% were below that amount. The number of households with an income greater than \$52,000 was nearly 25%.
- The number households with income of \$50,000 or more has increased slightly from 2010.
- The ratio of residents who own their homes vs. who rent increased slightly from 2010 to 2020. More seniors own their homes relative the other age groups.
- Most of the housing stock is configured as detached single family residences. Since 2016 the number of housing units has decreased; approximately 85% of Dunsmuir housing was built prior to the 1990s.

Questions for the Community

- What has been community members experience when seeking housing in Dunsmuir?
- Challenges to build, rent, or buy housing in Dunsmuir?
- What opportunities are there for housing in Dunsmuir?
- What should the City's housing priorities be?

Next Steps

Review & **Review Evaluate** Meetings Submit **Prepare** Assess Collect and **Implementation** Goals, Policies, **Draft Housing Summer 2023:** Assess housing conditions, of previous and Programs, Element Review Submit to HCD for **Housing Element** and measures of community and constraints, document review 90-day review stakeholder input equity and fair success. Also, the by Planning period Inventory of Sites housing Commission and City Council

Prepare Draft Housing Element

www.siskiyou-housing.com





www.siskiyou-housing.com/dunsmuir/



Do you live in Dunsmuir? We need your help.
We are currently conducting a survey to
gather community input about housing within
the city. Please click the button below. The
survey will be available until January 22,
2023.

ENGLISH SURVEY

¿Vives en Dunsmuir? Necesitamos tu ayuda. Actualmente estamos realizando una encuesta para recopilar información de la comunidad sobre la vivienda dentro de la ciudad. Por favor, haga clic en el botón de abajo. La encuesta estará disponible hasta el 22 de enero de 2023.

ENCUESTA ESPAÑOLA

Take the survey!

COMPLETE

HOME

ABOUT

CITIES/TOWNS ▼

CONTACT

MORE

the CONTACT FORM

to receive notices for

upcoming meetings

Siskiyou Housing Elements

Do you want to be notified of upcoming meetings? Do you Have a question? Send us a message.

Name *

First

Last

Email *

Jurisdiction *

Please Choose a City

Comment or Message *

SUBMIT

